

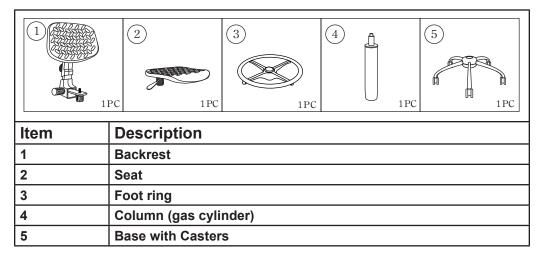
PLEASE SAVE THESE INSTRUCTIONS FOR FUTURE USE

Info: The most current version of these instructions can be found online at www.grahamfield.com.

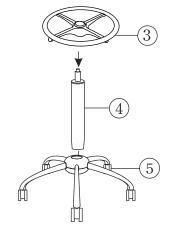
- **⚠ WARNING:** This product has a maximum weight capacity of 300 lb, EVENLY DISTRIBUTED.

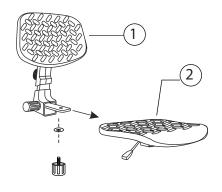
ASSEMBLY

1. Remove components carefully from the carton. See component list below.

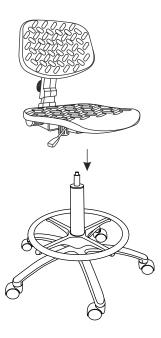


- 2. Install column on base.
- 3. Install foot ring on column.
- 4. Assemble seat and backrest.



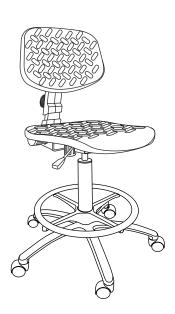


5. Install seat and backrest on column.



CLEANING

To clean, use a clean, soft cloth dampened with a mild soap and water solution, rinse with a clean, soft cloth dampened with clean water.





GF Health Products, Inc. is not responsible for typographical errors. All illustrations, specifications, packaging and warranties contained in this literature are based on the latest product information available at the time of printing. The most current product information, including the most current version of these instructions, can be found online at www.grahamfield.com. Graham-Field® and Grafco® are registered trademarks of GF Health Products, Inc. © 2013 GF Health Products, Inc., 2935 Northeast Parkway, Atlanta, GA 30360, tel 770-368-4700, fax 770-368-2386

1932LH-INS-LAB-RevB13 2